CASEMAKER DA 370

For fully automatic production of book cases, files, posters, calendar backs or games


Casemaker DA 370 • up to 65 cycles/min






KOLBUS Casemaker DA 370

The machine is intended for fully automatic production of book cases, files, posters, calendar backs or games





Basic equipment

- Copilot system with touch screen
 - o Choice of production mode
 - Format memory
 - o Automatic format settings
 - $\circ \ \ \mathsf{Operator} \ \mathsf{guided} \ \mathsf{production} \ \mathsf{change}$
 - o Product counter (job, shift and Start/Stop counter)
 - Precision adjustment via +/- keys during production
 - o Operator-guided malfunction rectification
 - o Indication of machine and material flow malfunctions
 - Length measurements in mm or inch (including fraction display) selectable by user
 - o Temperature values in °C or °F selectable by user
 - o Time display in 12h mode or 24h mode selectable by user
 - o Date display in 4 formats selectable by user
 - Pre-heating time for gluing station in weekly cycle as daily activation time or shift activation time selectable by user

- Sectional touch panel for direct operation
- o Large display for showing the speed and malfunction messages
- Cloth feeder for non-stop operation with stack magazine, maximum stack height 160 mm
- o Missing product check during separation of cloth and cardboard
- Cloth cylinder with grippers and interchangeable plates for rubber pads (5 plates 500 mm wide and 5 plates 720 mm wide, incl. 10 rubber pads)
- o Centre strip rub-down unit (head and foot)
- Rub-down unit used to bond the covering material to cardboards and spine strip without creases
- Device for padded cases (up to a maximum thickness of 8 mm with padding, compressed 4 mm)
- Motorised adjustments
- Function used to request individual cases for monitoring purposes on the operating side



- o Servo-controlled drive technology based on Siemens
- Active Line Module for feeding drive energy back into the machine line network
- o Safety standard in accordance with EC directives and standards

Cardboard supply

- Board prestacking conveyor to automatically reload the magazines (stream cover and stack feeder) Length: 1,700 mm
- Board pre-stacking conveyor for inline coupling and to automatically reload the magazines (stream cover and stack feeder)

Delivery unit

- Counter-stacker delivery with roller conveyor delivery including table, overall length: 4,500 mm and maximum stack height 125 mm
- o Coupling with turning device, type WE 260

Centre strip roll unit

Device used to prepare centre strip roll

Centre strip feed for the spine strip made of roll material

- Mounting of 2 centre strip rolls, lengthwise and crosswise cutting unit
- Centre strip waste chop
- Set-up for automatic bonding and changing of the centre strip while the ma-chine is running

Glue processing

- o Processing hot glue with viscosity control
 - Extendable gluing station for processing hot glue with glue preparation in the premelter, heated glue roller and scraper roller
 - o Glue application adjustment outside
 - o Device used for mirror gluing with hot glue
- Viscosity control unit for an automatic supply of water via a water container with a pump or water connection
- o Automated glue application adjustment

Intergrated cloth corner cutting unit 45° and round corners

Remote Service Gateway / Coupling with type RSG 800

Remote Service Gateway / Coupling with type RSG 800.B



Expansion of the equipment

Cardboard centre strip magazine

- o 2. Cardboard centre strip magazine
 - 2 board centre strips are fed (For technical conditions see extra sheet)
- o Board cutting device PS with double cut

used to manufacture book cases and board centre strips

Centre strip width: 6 – 8 mm / -thickness: max. 2.5 mm

Centre strip width: 8 – 10 mm / -thickness: max. 3 mm

Centre strip width: > 10 mm / -thickness: max. 4 mm

Optional equipment for board cutting device

- o Single cut device of the PS used to cut cardboards into two pieces
- Device for cutting of 2 centre strips in the PS
 - two centre strips are cut from two cardboards (For technical conditions see extra sheet)
- Device used for casing-in and covering in two operating steps

Centre strip width: 60 – 150 mm

Width of the cloth half: 130 mm

Spacing between the cloth halves: 40 – 150 mm

Overlap of cardboard/centre strip: 15 mm

Devices used to process:

- Asymmetric cloths (only possible in connection with the device used for casing-in and covering)
- Asymmetric cases (only possible in connection with the device for small format width)
- Thin cardboards

Reference material: Ensocoat (250 g/m²)

Case height: max. 300 mm

o Cold glue during gluing of lining

Device to cool down the glue rollers

Scoring unit for lining of grooved cardboards
 For a clean book case with defined grooves after lining

Production of book cases with rounded corners
 with a variety of suitable tools for different products

Small format (height)

Case height: min. 100 mm | Cloth height: min. 130 mm Mirror height: min. 130 mm

Small format (width)

Open case width: min. 160 mm

Cloth width: min. 192 mm | Mirror width: min. 156 mm

Large format (height)

Case height: max. 405 mm | Cloth height: max. 435 mm Mirror height: max. 405 mm

Large format (width)

Open case width: max. 680 mm

Cloth width: max. 718 mm | Mirror width: max. 680 mm

- Tool cabinet
- Template for preparing rubber pads
 Device to prepare the rubber pads outside of the machine
- o 1 set (5 pcs.) additional plates for rubber pad 720 mm
- o 1 set (5 pcs.) additional plates for rubber pad 500 mm
- o 1 set (5 pcs.) additional rubber pads

Technical data

Case

- Open case (width x height)
 min. 205 x 140 mm | max. 670 x 390 mm
- o Joint width 4 15 mm
- o Saddle width 14 120 mm
- O Turn-in width, open max. 19 mm

Cloth (width x height)

o min. 223 x 158 mm | max. 708 x 428 mm

Cardboard

Thickness 1 – 4 mm

Cardboard, cut (width x height)

o min. 95 x 140 mm | max. 328 x 390 mm

Centre strip (cut)

o Width 6 - 90 mm

Centre strip roll

- o Thickness 0,3 0,6 mm
- Width 9 90 mm

Lining (width x height)

o min. $195 \times 130 \text{ mm} \mid \text{max. } 670 \times 390 \text{ mm}$

Mechanical speed

o up to 65 cycles/min

Net performance depends on material and format

Machine dimensions

- o DA 370: L 7,506 mm | B 3,507 mm | H 1,800 mm
- o Gewicht: 7,300 kg
- o DA 370 ines/ares: L 8,266 mm | B 3,507 mm | H 1,800 mm
- o Weight: 7,500 kg

To be provided by the customer:

Compressed air requirement

o 40 Nm³/h

Operating pressure

o 6 bar

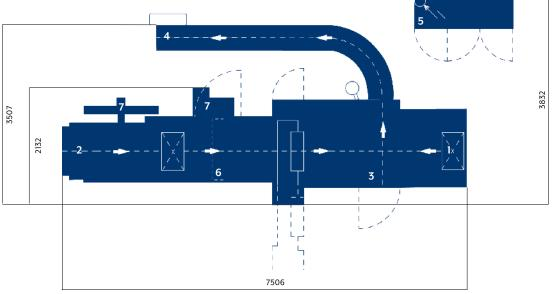
Compressed air supply

o see extra sheet

Electrical equipment

o 3 phase, 400 volt / N / PE, 50 Hz

Footprint DA 370



- 1 Infeed cloth
- 2 Infeed cardboard
- 3 Connection compressed air
- 4 Delivery cases
- **5** E-cabinat heigth approx. 2,000 mm
- 6 Option PS
- 7 Option with centre strip roll

